

The Parents' Guide to Google Meet

What is Google Meet?

<u>Google Hangouts Meet</u> is an innovative tool for remote learning.

It integrates easily with *Google Classroom* by using the teacher's unique link for students to join.

Getting Started



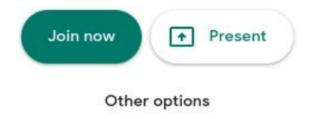
Click on the <u>Google</u> <u>Meet</u>unique link provided by your child's teacher

Example link: https://meet.google.com/ero-ecfj-jni

Getting Started

Meeting ready

meet.google.com/ero-ecfj-jni Dial-in: (US) +1 321-586-0623 PIN: 395 007 115#



😫 Join and use a phone for audio

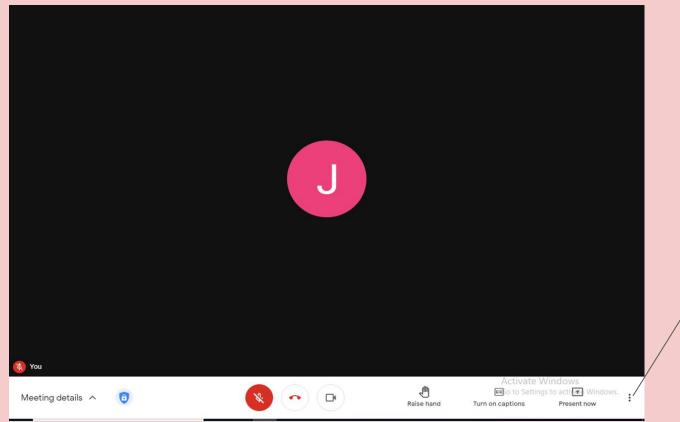


Click Join now button to enter the Google Meet

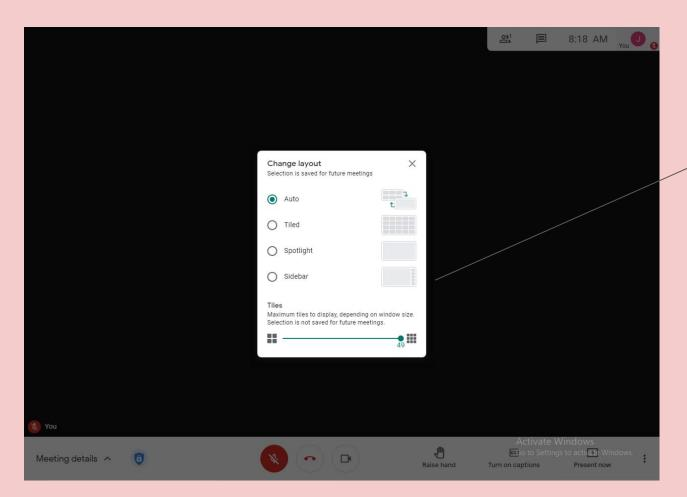


Use the lower audio and video controls to mute audio or turn your video view off.

When you join the Google Meet, please make sure you have your microphone on mute. The <mark>red</mark> phone icon removes you from the Meet



Next click the three dots in the right bottom corner.



Click change layout. Make sure the auto is on and the bar is up to 49 screens. Your child will then be able to see everyone at the same time.

NOW YOU'LL SEE your teacher and classmates!

Go to Settings to activate W